# What are **VARICOSE VEINS?**

### return blood to the heart

**HEALTHY VEINS** 

through one-way valves. These valves allow blood to travel toward the heart and stop blood from flowing in the opposite direction.



**BLOOD FLOW** 



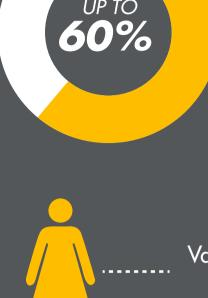
### **DISEASED VEINS** have weakened valves

allowing blood to flow backward and pool inside the veins. The result is a high pressure build-up inside the veins leading to venous disease.

### Up to 60% of men and women over the age of 60 suffer from varicose veins.

WHO HAS VARICOSE VEINS?





1 in 3 Americans have venous disease. Varicose veins occur more frequently in women than men

Itching

Heaviness

Restless legs

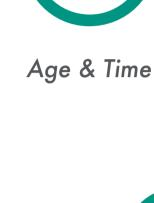
Visible veins



## Aching Swelling



Heredity









OVER -

Wearing

High Heels





Oral estrogen



Constipation



activities immediately.

veins.

blood to divert through healthy veins with normal functioning valves to improve circulation. There are several procedures that can be used alone or in combination to treat varicose

**POSSIBLE TREATMENTS INCLUDE:** SCLEROTHERAPY Requires no pain medication · With or without ultrasound guidance, sclerosing solution is injected into the problem veins

Over time treated veins fade from view

May require multiple treatment sessions.

Local anesthesia and relaxing medication

Laser or radio frequency generate heat to

permanently close diseased veins

ENDOVENOUS THERMAL ABLATION

Treatments are in-office procedures that take between

stockings for 7 days after treatment but may resume regular

15-30 minutes. You will wear graduated compression



## AMBULATORY PHLEBECTOMY

Minimal or no scarring

Greater than 95% success



Minimal or no scarring

 WALK to speed healing and to reduce the risk of complications Wear graduated COMPRESSION STOCKINGS as directed

**Treatment Tips:** 

• Use IBUPROFEN for mild post-procedure pain and inflammation

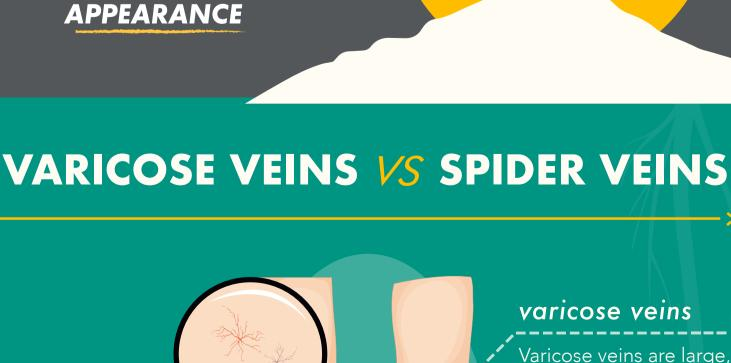
How is Quality of Life improved

after treatment?

## **IMPROVED ACTIVIT REDUCED PAIN & INFLAMMATION**

**IMPROVED** 





spider veins

veins. Spider veins are fed by larger reticular veins.

COSMETIC

DERMATOLOGY a west dermatology company

goldman • butterwick groff • fabi • wu • boen

LASER

Small, superficial veins that appear close to the surface of the skin are called spider

858.943.2113



